EICHHOLTZ Ч

Assembly instruction

Item type Dining Table

Item name

Maynor

ltem no 114182 Attention! Place the item on a padded area to prevent damage to the item.

Care instructions:

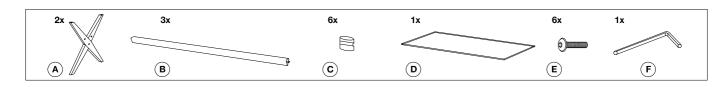
Dust regularly and clean with a soft dry cloth. Do not use chemicals or abrasive cleaning materials.

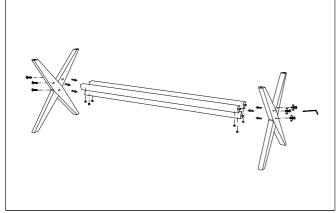


Delfweg 52 2211 VN Noordwijkerhout The Netherlands

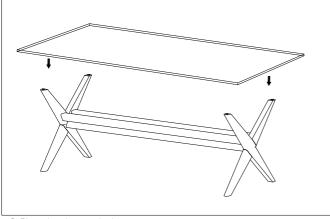
★ www.eichholtz.com

- service@eichholtz.com
- **L** +31 (0)252 515 850

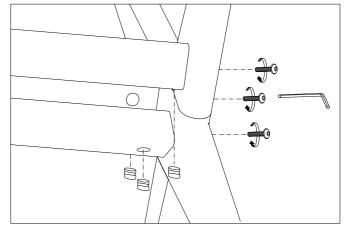




1. Assemble the base as shown in the drawing. See picture 2 for a detailed view.



3. Place the glass on the base.



2. Place part C inside the wooden beams. Make sure they are level. If there is resistance while fastening the screws, adjust part C.