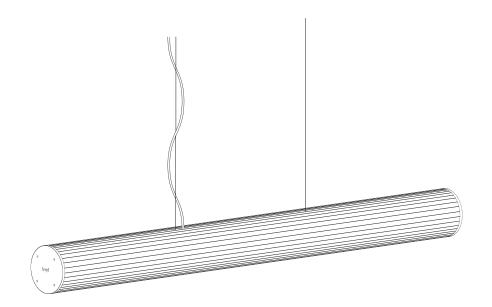
# **VUELTA PENDANT LAMP**

ASSEMBLY MANUAL

fermliving.com





## **TECHNICAL SPECIFICATIONS**

#### **VUELTA PENDANT 100**

 Rated Power:
 30w

 Lumen output at maximum:
 2400lm

 CCT:
 3000k

 CRI:
 >90

 Rated Voltage:
 230V

 Frequency:
 50Hz

Certification: CE/LVD/EMC/ROHS

**Standard:** Dali implementation following EN62386-102 standard

Gift box Dimension: 1100x181x174mm

Cable lenght: 6m
Electrical wire lenght: 5m

#### **VUELTA PENDANT 60**

 Rated Power:
 20w

 Lumen output at maximum:
 1600lm

 CCT:
 3000k

 CRI:
 >90

 Rated Voltage:
 230V

 Frequency:
 50Hz

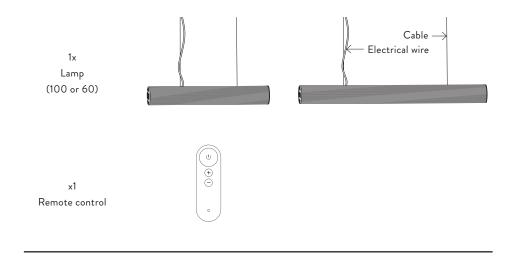
Certification: CE/LVD/EMC/ROHS

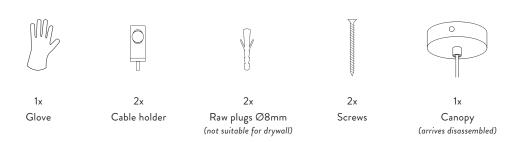
Standard: Dali implementation following EN62386-102 standard


Gift box Dimension: 700x181x174mm

Cable lenght: 6m
Electrical wire lenght: 5m

## **BOX CONTENTS**

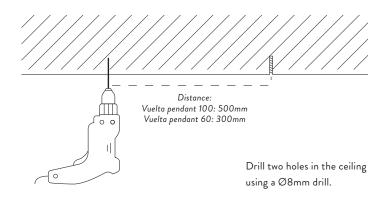




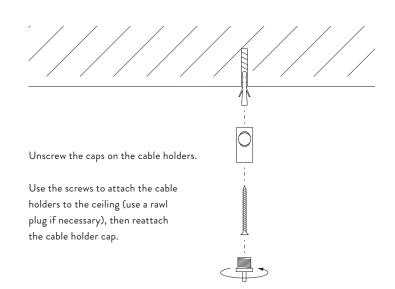


## **ASSEMBLY PROCESS**

1.

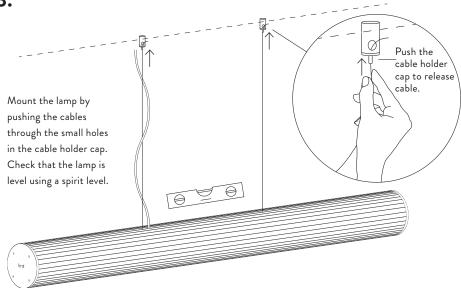


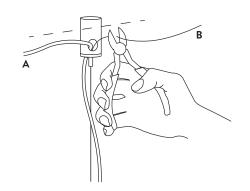
2.



## **ASSEMBLY PROCESS**

3.



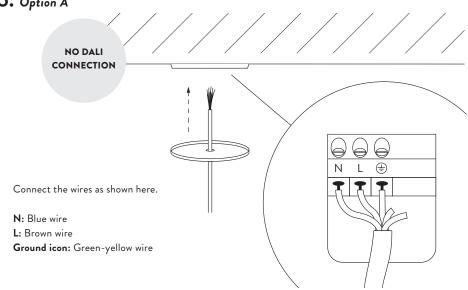


- A. Route the electrical wire through the large holes in the cable holders.
- **B.** Cut the cable to the desired length. NOTE: Cables cannot be replaced, so only cut when you are sure you have achieved desired length.

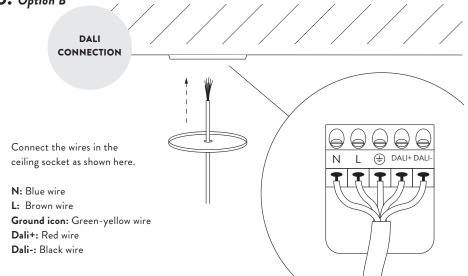
## **ELECTRICAL INSTALLATION**

Turn your power off during installation

# 5. Option A



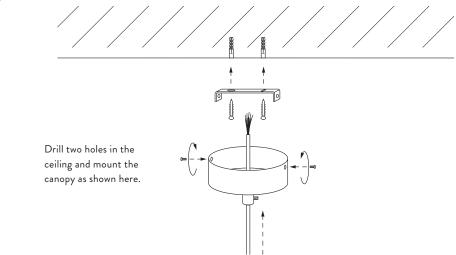
## 5. Option B



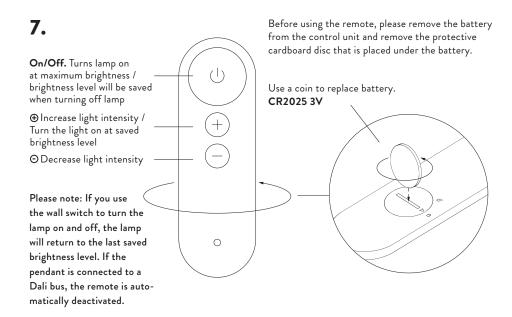
## **CANOPY INSTALLATION**

Optional

6.



## HOW TO USE THE REMOTE CONTROL



## REMOTE CONTROL PAIRING

